


Magic Bullet NutriBullet Pro Power Cord Replacement

This guide will walk you through the steps necessary to replace the power cord in your Magic Bullet Nutri Bullet Pro.

Written By: Malcolm Smith Fraser



This document was generated on 2020-11-21 07:23:30 AM (MST).

INTRODUCTION

If your Magic Bullet Nutri Bullet Pro is not receiving power as a result of a faulty power cord, use this guide to replace the power cord. To use his guide, first follow steps one and two of the disassembly guide.



TOOLS:


Phillips #0 Screwdriver (1)

Step 1 — Power Cord




 Follow steps one and two from <u>Magic Bullet NutriBullet Pro</u> <u>Disassembly</u> before following these next steps.

Step 2



• Cut the zip tie using scissors.

Step 3



 Pull off the rubber covers and separate the wires using a soldering kit.

To reassemble your device, follow these instructions in reverse order.