

Nude Move S wired Speaker - PS001BKG Teardown

Complete Teardown and Rebuild of a portable wired speaker.

Written By: Fabio Fariselli



This document was generated on 2021-02-02 08:05:02 AM (MST).



• Phillips #1 Screwdriver (1)

Step 1 — Nude Move S wired Speaker - PS001BKG Teardown




 Starting from the fully assembled speaker.

Step 2



Taking silicone cover apart

Step 3




 Removing speaker grill, undoing 5 screws on the back. Using PH1 Screwdriver.

Step 4




Undoing 2 Screws using PH1
 Screwdriver from speaker cone.

Step 5



 Removing battery carefully undoing clip on the circuit board.

Step 6



 Removing speaker carefully undoing clip on the circuit board.

Step 7



Exploded view of the speaker.